Winnetka-Northfield Public Library District Strategic Facilities Plan Updates

Library Board Meeting | January 16, 2022



Facility Concepts



Northfield Library Concepts



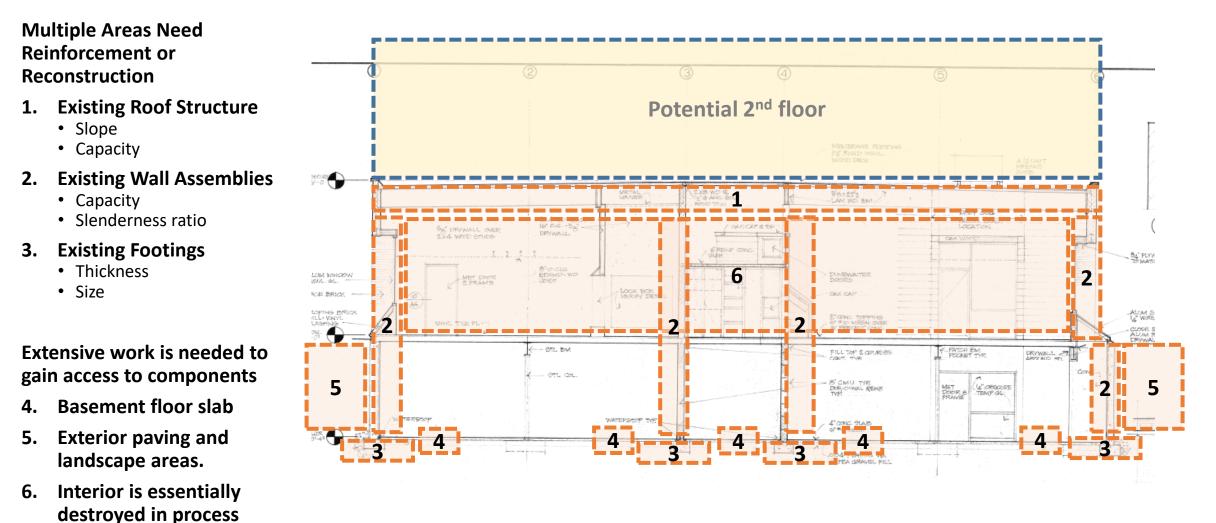
Northfield Library Option 3: Expand Vertically

Use as much of the footprint as possible



Northfield - Expand Vertically

> Strategy is cost prohibitive.





Northfield Library Option 4: Expand into Village Garage

Convert the garage into library space with a 2nd entrance Link the spaces with an addition along Happ Road Keep the existing parking in place

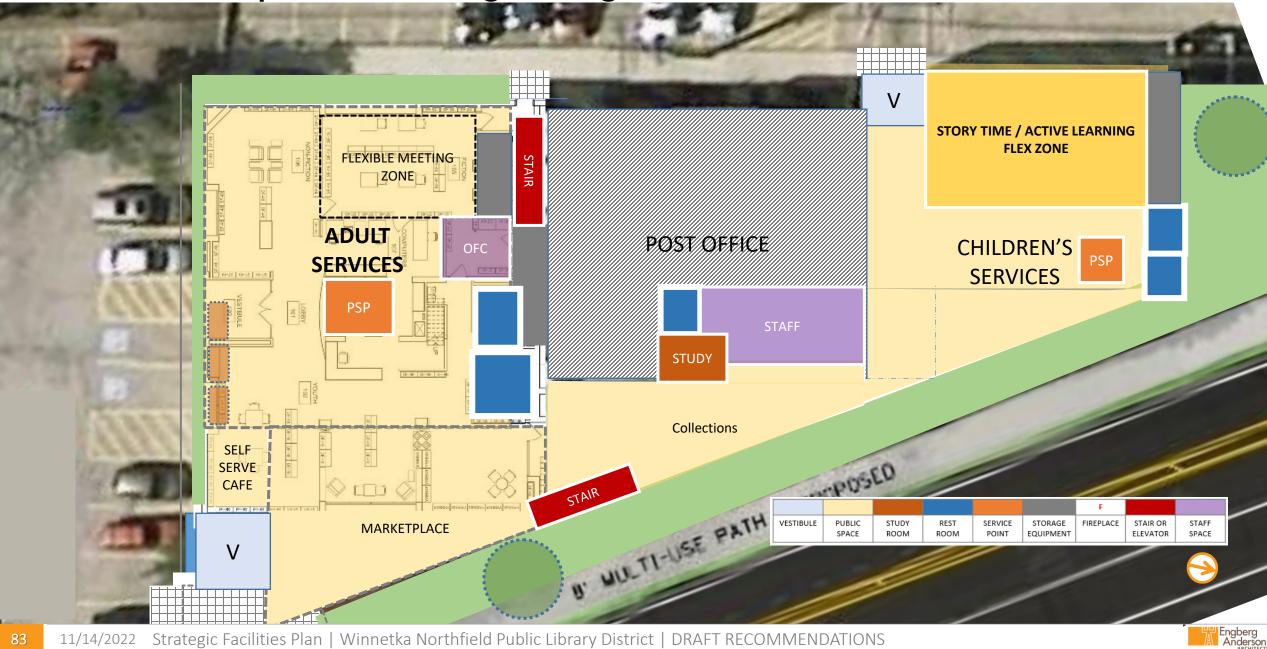


Willow Rd Willowk > All diagrams are preliminary. Agreements with local governments are required. WILLOW ROAD 2 Ifce ARD 18.5. 121 faco Nano! Stormy's Tavern and Grille WNPLD Northfield Rd BR **ORCHARD LANE** OrchardLn ORCHARD Martan Northfield Rd COLOR C The Happ Inn Bar & Gril HAPP ROAD Northfield Flo PNS Noodle Shop Asian Fusion • \$ Maria Three P Northfield

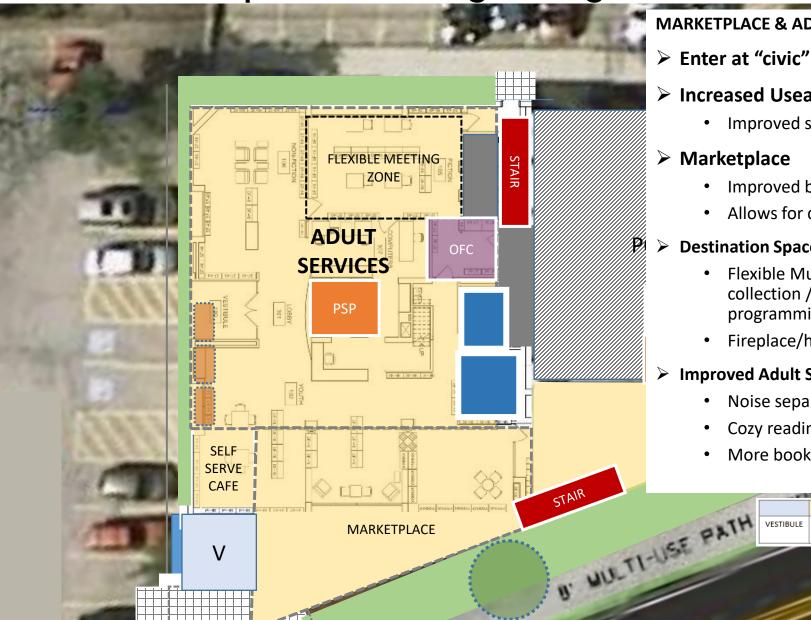
1/16/2023 Strategic Facilities Plan | Winnetka Northfield Public Library District | UPDATED DRAFT RECOMMENDATIONS



MT PLEASANT STREET



Strategic Facilities Plan | Winnetka Northfield Public Library District | DRAFT RECOMMENDATIONS 83 11/14/2022



Strategic Facilities Plan | Winnetka Northfield Public Library District | DRAFT RECOMMENDATIONS 84 11/14/2022



STAFF

SPACE

STAIR OR

ELEVATOR

FIREPLACE

MARKETPLACE & ADULT SERVICES

- Enter at "civic" corner
- Increased Useable Area
 - Improved sight lines, Improved flow throughout the space
 - Improved browsing experience for new items and staff displays
 - Allows for quick grab & go, Mix of adult & youth materials
- **Destination Spaces Provide Amenities, Identity**
 - Flexible Multi-Purpose Zone can function as event space or as collection / reading space and can be used for Studio programming.
 - Fireplace/hearth reading area remains as focus and destination

Improved Adult Services

Noise separation from Youth Services

PUBLIC

SPACE

Cozy reading areas/ marketplaces arranged along window wall

REST

ROOM

SERVICE

POINT

STORAGE

EQUIPMENT

More books, more seating, multiple study pods

STUDY

ROOM

YOUTH SERVICES & MARKETPLACE

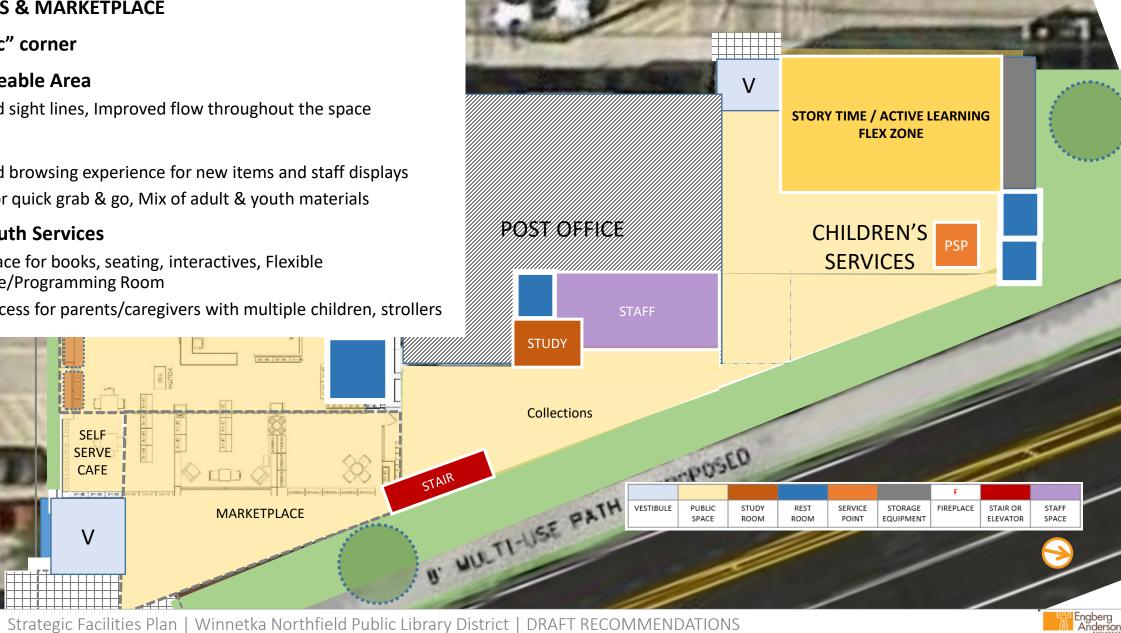
- Enter at "civic" corner
- Increased Useable Area
 - Improved sight lines, Improved flow throughout the space •

> Marketplace

- Improved browsing experience for new items and staff displays •
- Allows for quick grab & go, Mix of adult & youth materials

> Expanded Youth Services

- More space for books, seating, interactives, Flexible ٠ Storytime/Programming Room
- Easier access for parents/caregivers with multiple children, strollers ٠



11/14/2022

Available Space - Northfield Option 4, 84% of Space Need

> Use of space will vary based on actual budget and prevailing construction costs. District priorities will guide specific development. Overarching need for collection, program, small group activity/study rooms, and staff space will be part of the allocation process in a future design project.

| | Area (SF) Increase | | | | | |
|-------------------|--------------------|--------|----------|-------|-----------|---|
| Type of Space | Existing | Need | Provided | Area | % of Goal | Results are ~84% of Driver goals. Specifics to be determined. |
| Collections | 1,572 | 3,167 | 2,900 | 1,328 | 92% | Need: Browsable, Increases of: 3% Adult, 3% Teen, 8% Youth |
| General Seating | 568 | 1,110 | 1,100 | 532 | 99% | More seats, comfortable spacing |
| Computers | 81 | 140 | 140 | 59 | 100% | No change in quantity, proper spacing |
| Activity Spaces | 20 | 1,890 | 1,000 | 980 | 53% | 5 Study Areas. Small Emergent Literacy space with seating |
| Multi-Purpose Rms | 672 | 1,320 | 1,325 | 653 | 100% | Storytime Area, Multi-Purpose/Studio Area, extra seating |
| Staff Areas | 846 | 1,600 | 1,200 | 354 | 75% | Small but separated workspaces |
| Special Use | 200 | 1,200 | 1,058 | 858 | 88% | Some wiggle room, storage, breakroom |
| Subtotal | 3,959 | 10,427 | 8,723 | 4,764 | 84% | |
| Nonassignable | 832 | 2,607 | 900 | 68 | 35% | Restrooms, Vestibule, Stairs, Elevator, Columns, Walls |
| Grand Total | 4,791 | 13,034 | 9,623 | 4,832 | 74% | |

Existing Space

in thousands of square feet

Calculated Need Provided

in thousands of square feet

10



Northfield Option Comparison

87

> Option 4 is less expensive, more efficient, and provides better quality space but requires agreements with the Village of Northfield.

| Option 1: Expand into Basement | Option 2: Expand into Parking Lot | Option 4: Expand into Garage | Notes on Cost Estimates Cost models are developed by SMC, an independent construction |
|---|---|---|---|
| 10,700 sf building | 10,700 sf building | 9,700 sf building | management form familiar with the buildings and library renovation. The |
| ↑ Addresses 82% of Northfield Space Need ↑ Provides flexibility for service configuration across the District ↑ Makes most of existing basement ↑ Maintains parking area | ↑ Addresses 88% of Northfield Space Need ↑ Provides flexibility for service configuration across the District ↑ Adds good quality space ↑ Retains basement as overflow space if needed (assuming availability) | ↑ Addresses 84% of Northfield Space Need ↑ Provides flexibility for service configuration across the District ↑ Adds good quality space ↑ Retains basement as overflow ↑ Maintains parking area | estimates are opinions of probable costs based on 3rd quarter 2022 cost for north suburban Chicago. |
| ↓ Basement space is of lower quality than first floor space | Does not use basement of existing building ↓ Parking lot is not really available | Does not use basement of existing building | |
| Requires investm | | | |
| \$ 5.4 to 6.0 million* | \$ 4.9 to 5.5 million* | \$ 4.3 to 4.9 million* | * Project costs |



Northfield Cost Comparisons

> Any of the outlined options are less expensive than building a similar size building. Land acquisition and/or lease costs are excluded from all options.



Costs include demolition, new construction, general conditions, general requirements, bonds and insurance, contractors fee, design and construction contingencies and escalation of 10% per year and anticipates 6 months of design and 1 year of construction. The project team has added professional fees, furniture, fixtures and equipment, and relocation costs. Key exclusions include deep foundations, land acquisition, collection development and other soft costs such as legal, accounting or real estate services.

Each model is an opinion of probable cost. Many decisions regarding material selection, system development and project parameters have yet to be defined. Market conditions, as always, are beyond the control of the architect or estimator and will vary over time. No guarantee is given or implied that costs will not vary from these models. It is imperative that additional estimates are prepared as the project is developed to ensure conformance with project budgets.



Winnetka Library



Winnetka Library Option 0: Rebalance Interior Functions

Shift functions to make more room for Youth while minimizing impacts on Adults.

- + Address safety and security issues.
- + Quiet Adult Zone separated from Youth Services. Minimal additions.
- Adult collections do shrink. This can be offset by expansion at Northfield.
- Fewer opportunities to address restroom count.



Winnetka Library Option 0: Shift & Expand Lloyd Room Exit into Library Park, Renovate Children's Area

Lloyd Room grows. Exits added to Library Park. Children's Area gets Lloyd Room space.



Winnetka · Option 0 - Shift & Expand Lloyd Room

> All diagrams are preliminary.

Improved Entry

- ADA Accessible Oak St Entry
- Improved flow throughout the space
- New Vestibule creates space for small self-serve coffee bar

> Expanded Youth Services

- Youth Services Programming Area
- Emergent Literacy & Active Learning Space
- More books
- New emergency exit
- Dedicated restroom

> Improved Adult Services

- Improved accessibility of collection
- Better Quiet Reading Room
- Smaller on-site Adult Collection

➤ Improved Signage

Improved Security, Safety

92





SPACE

ROOM

ROOM

POINT

EQUIPMENT

ELEVATOR

SPACE



Winnetka · Option 0 - Shift & Expand Lloyd Room

> All diagrams are preliminary.

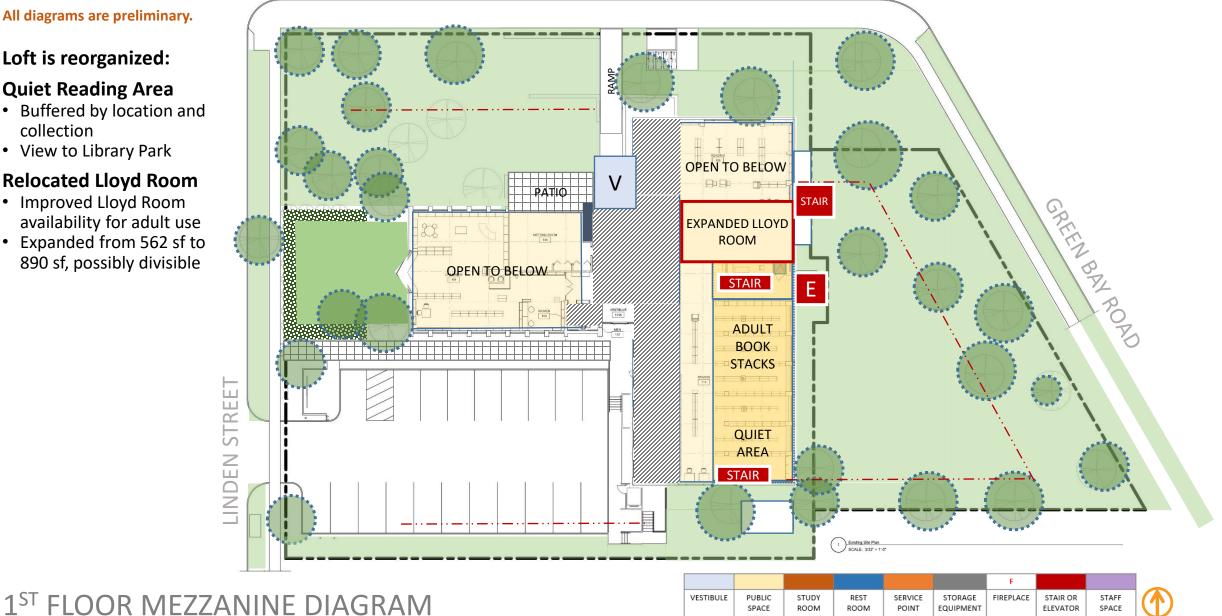
> Loft is reorganized:

➢ Quiet Reading Area

- Buffered by location and collection
- View to Library Park

Relocated Lloyd Room

- Improved Lloyd Room availability for adult use
- Expanded from 562 sf to 890 sf, possibly divisible



Engberg Anderson

Strategic Facilities Plan | Winnetka Northfield Public Library District | UPDATED DRAFT RECOMMENDATIONS 1/16/2023

Winnetka · Option - Expanded Lloyd Room

> All diagrams are preliminary.

>Improved Staff Area

 Staff workroom remodeled to allow collaboration and accommodate more desks

Elevator updated

- Code concerns at exits addressed
- ➢No changes to Studio
- Smaller Community Room



VESTIBULE

PUBLIC

SPACE

STUDY

ROOM

REST

ROOM

SERVICE

POINT

STORAGE

EQUIPMENT

LOWER LEVEL DIAGRAM

STRI

LINDEN

1/16/2023 Strategic Facilities Plan | Winnetka Northfield Public Library District | UPDATED DRAFT RECOMMENDATIONS



GREEN BAN ROAD

F

FIREPLACE

STAIR OR

ELEVATOR

STAFF

SPACE

Available Space - Winnetka Option 0, 72% of Space Need

> Use of space will vary based on actual budget and prevailing construction costs. District priorities will guide specific development. Overarching need for collection, program, small group activity/study rooms, and staff space will be part of the allocation process in a future design project.

| | | Area (SF) | | Increase | | |
|-------------------|----------|-----------|----------|----------|-----------|---|
| Type of Space | Existing | Need | Provided | Area | % of Goal | Results are ~70% of Driver goals. Specifics to be determined. |
| Collections | 5,292 | 7,606 | 5,320 | 28 | 70% | Lightly Browsable, Changes of: -2% Adult, 0% Teen, 6% Youth |
| General Seating | 1,381 | 1,505 | 1,380 | -1 | 92% | No more seats, Comfortable spacing |
| Computers | 170 | 140 | 140 | -30 | 100% | No change in quantity, proper spacing |
| Activity Spaces | 1,131 | 2,617 | 1,290 | 159 | 49% | 3 Study Rooms, Small Emergent Literacy space with seating |
| Multi-Purpose Rms | 1,039 | 1,584 | 1,210 | 171 | 76% | New Storytime Area; Lloyd, Community, Studio Rooms remain |
| Staff Areas | 3,190 | 4,500 | 3,190 | 0 | 71% | Slight improvement to workspaces |
| Special Use | 2,419 | 2,800 | 2,420 | 1 | 86% | Nominal wiggle room, storage, breakroom |
| Subtotal | 14,622 | 20,752 | 14,950 | 328 | 72% | |
| Nonassignable | 7,180 | 7,264 | 7,180 | 0 | 99% | Restrooms, Vestibule, Stairs, Elevator, Columns, Walls |
| Grand Total | 21,802 | 28,016 | 22,130 | 328 | 79% | |
| Existing Space | | | | | | |

22

28

Existing Space in thousands of square feet

Calculated Need Provided in thousands of square feet

1/16/2023 Strategic Facilities Plan | Winnetka Northfield Public Library District | UPDATED DRAFT RECOMMENDATIONS



Winnetka Option Comparison

Option 0 and Option 1 Phase 1 include \$125,000 - \$150,000 for life safety and security updates

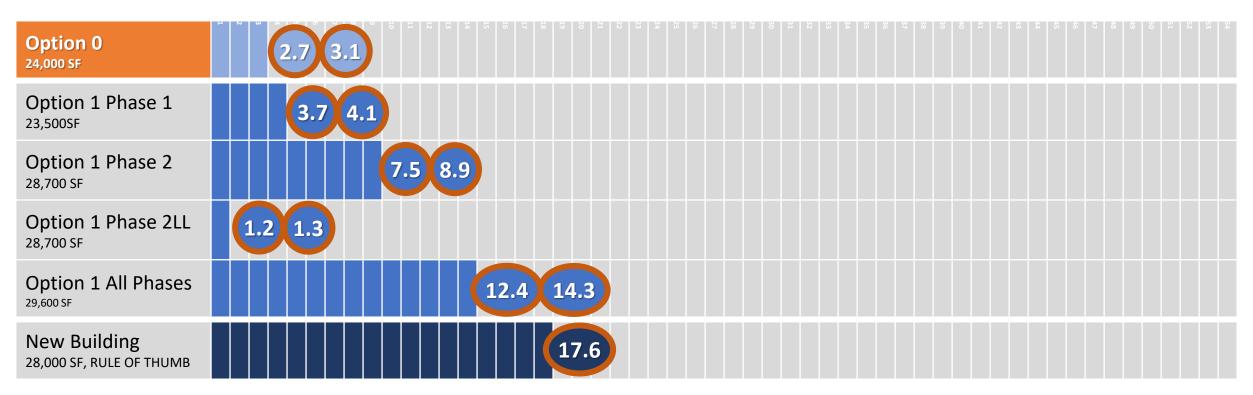
| Option 0: Shift/Expand Lloyd Room | Option 1, Phase 1: Expand Youth Services | Option 1, Phase 2: Relocate Meeting Rms | Option 1, Phase 2 LL: Renovate Lower Level | | |
|---|---|---|---|--|--|
| 24,000 sf building | 23,500 sf building | 28,700 sf building | 28,700 sf building | | |
| Addresses 72% of Winnetka Space Need Utilizes flexibility for service configuration across the District Shifts space from Adult to Youth Uses Protects park area as future expansion if needed | ↑ Addresses 77% of Winnetka Space Need ↑ Expands Youth, maintains existing Adult Services Area ↑ Addresses some restroom issues ↑ Protects park area as future expansion if needed | ↑ Addresses 93% of Winnetka Space Need ↑ Expands Youth, Adult, Quiet, Small Group & Programming space ↑ Addresses more restroom issues ↑ Makes most of existing site | ↑ Addresses 93% of Winnetka Space Need ↑ Expands Youth, Adult, Quiet, Small Group & Programming space, Renovates Staff spaces ↑ Addresses more restroom issues ↑ Makes most of existing building | | |
| Requires some reduction of Adult Services or shifting to Northfield Minimal improvement to staff spaces 2.7 to 3.1 million estimated | Minimal improvement to Staff spaces \$ 3.7 to 4.1 million estimated | Basement is available for Staff use, areas are "unimproved" in this phase 7.5 to 8.9 million estimated | \$ 1.2 to 1.3 million estimated | | |
| project costs* | project costs* project costs* Aggregate cost of Option 1, all phases if constructed as a single project is \$12.4 to \$14.3 million | | | | |

* Project costs



Winnetka Cost Comparisons

> Shifting the Lloyd Room provides the most effective, and most cost effective, rearrangement of existing space while preserving future options.



Costs include demolition, new construction, general conditions, general requirements, bonds and insurance, contractors fee, design and construction contingencies and escalation of 10% per year and anticipates 6 months of design and 1 year of construction. The project team has added professional fees, furniture, fixtures and equipment, and relocation costs. Key exclusions include deep foundations, land acquisition, collection development and other soft costs such as legal, accounting or real estate services.

Each model is an opinion of probable cost. Many decisions regarding material selection, system development and project parameters have yet to be defined. Market conditions, as always, are beyond the control of the architect or estimator and will vary over time. No guarantee is given or implied that costs will not vary from these models. It is imperative that additional estimates are prepared as the project is developed to ensure conformance with project budgets.



Implementation Strategies



Possible Components of Implementation Strategy

| Address Immediate Needs + Life Safety + Building / Occupant Security | Expand Northfield to be a Full Service Neighborhood Branch Choose 1 of the following: | Address Key Space Shortage and Zoning Issues at Winnetka • Choose 1 of the following: | Address Longer Term Space Needs at Winnetka • Choose 1 or more of the following: | |
|--|--|--|---|--|
| Minimum P \$125,000 - \$150,000 | Expand into Basement 1 10,700 SF \$5.4 - \$6 Million | Shift Lloyd Room 0 22,000 SF \$2.7 - \$3.1 Million | 1 PHASERelocate Meeting Rooms228,500 SF2\$2.5 - \$2.8 Million | |
| | Expand into Parking Lot 2 10,700 SF \$4.9 - \$5.5 Million | 1Expand Youth ServicesPHASE23,700 SF1\$3.7 – 4.1 Million | 1 Renovate Staff Areas PHASE 28,700 SF 2LL \$3.7 – 4.1 Million | |
| | Expand to New 2 nd Floor 3 10,700 SF TBD | | 1 PHASE 3 Expand YS Again 29,600 SF \$ TBD | |
| | Expand into Garage 4 9,700 SF \$4.3 - \$4.9 Million | | | |
| | | | | |

P = Preliminary project



Recommended Sequence of Projects

| 1 | 2 | 3 |
|--|--|---|
| Address Safety and Security Issues | Expand Northfield Option 2 | Reorganize Winnetka Option 0 |
| + More exit doors + More cameras + More lockable areas + Impact resistant glass at key locations + Consistent with future projects at Winnetka and Northfield facilities | + Adds service capabilities at Northfield and for district- wide service Collection Seats Small Group Activity Rooms Multi-Purpose Rooms Quiet Spaces Staff Space + Provides good quality space + Makes good use of existing space | + Expands Youth Services + Starts to address restroom shortage + Increases utility of Lloyd Room + Improves function and flow of Entry + Modest improvements of Staff areas + Reuses more of existing building + Preserves options for future renovation or expansion |
| 6-8 weeks +/- on site | 8-10 months +/- on site | 6-8 months +/- on site |
| \$125,000 - \$150,000 | \$4.3 to 4.9 million* | \$2.7 - \$3.1 Million |

